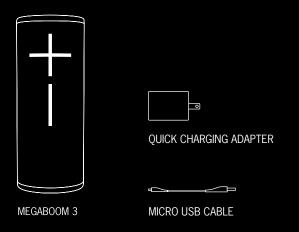
INSIDE THE BOX



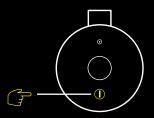
LET'S GET STARTED



GET STARTED

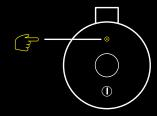
POWER ON THE SPEAKER

SHORT PRESS the Power button to turn on your MEGABOOM 3.



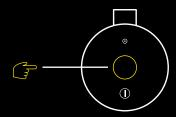
2 PAIR YOUR PHONE TO THE SPEAKER

PRESS AND HOLD the *Bluetooth®* button to put it in pairing mode. Go to *Bluetooth®* setting on your phone and select MEGABOOM 3 to connect.



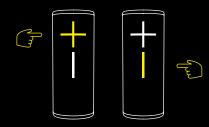
USE THE MAGIC BUTTON

USE THE MAGIC BUTTON TO CONTROL YOUR MUSIC SHORT PRESS to play and pause DOUBLE PRESS to skip a track



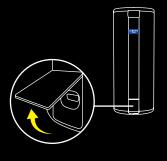
ADJUST VOLUME

Press the "+" / "-" button to increase / decrease volume.

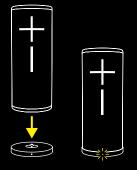


CHARGE YOUR SPEAKER

LIFT THE WEATHER DOOR to charge using the USB cable.

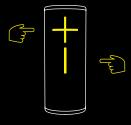


You can also charge your speaker by placing it on POWER UP charging dock (sold separately).



CHECK BATTERY LEVEL

SIMULTANEOUSLY PRESS the "+" / "-" button to check battery level.



DOWNLOAD APP

DOWNLOAD THE ULTIMATE EARS BOOM & MEGABOOM APP to explore the other great features such as Remote Power ON/OFF, Equalizer, PartyUp and using Magic Button to set up your playlists.

